SAY Referee Training Syllabus

LAWS:

13 - 17



Updated 8/2008

Copyright SAY 2001



Soccer Association for Youth, USA

LAW 13: Free-Kicks



LAW 13: Free-Kicks 7 SLIDES

DIRECT FREE KICK

AWARDED

FOR ONE OF THE TEN (10) MAJOR FOULS

KICKER

CANNOT PLAY THE BALL A SECOND TIME IN SUCCESSION

CAN SCORE A GOAL ON THE FIRST TOUCH

ONLY AGAINST AN OPPONENT

NOT AGAINST OWN TEAM

INDIRECT FREE KICK

AWARDED

FOR ANYTHING OTHER THAN A MAJOR FOUL

KICKER

CANNOT PLAY THE BALL A SECOND TIME IN SUCCESSION

BALL

MUST BE TOUCHED BY ANOTHER PLAYER BEFORE A GOAL CAN BE ALLOWED

ALL FREE KICKS

TAKEN

FROM WHERE THE OFFENSE OCCURRED

EXCEPTIONS:

DIRECT FREE-KICKS IN OPPONENT'S PENALTY ARE (PENALTY KICK)

ANY FREE-KICK WITHIN OWN GOAL AREA

(BALL MAY BE PLACED ANYWHERE WITHIN GOAL AREA)

ALL FREE KICKS

BALL

MUST BE STATIONARY

BALL IN PLAY

WHEN IT IS KICKED AND MOVES

MUST LEAVE KICKING TEAM'S OWN PENALTY AREA

OPPONENTS

MUST MOVE AT LEAST 10 YDS. FROM THE BALL

WINGS - 8 YARDS PASSERS - 6 YARDS

UNLESS ON THE GOAL-LINE
- AND BETWEEN THE GOAL-POSTS

KICKING TEAM

MAY NOT TAKE KICK INSIDE OPPONENT'S GOAL AREA

KICKING TEAM

FROM WITHIN OWN PENALTY AREA

BALL MUST LEAVE THE PENALTY AREA INTO THE FIELD OF PLAY

ALL OPPOSING PLAYERS MUST BE 10 YDS. FROM BALL <u>AND</u> OUTSIDE PENALTY AREA

WINGS - 8 YARDS PASSERS - 6 YARDS

ALL OPPOSING PLAYERS
MUST REMAIN OUTSIDE
PENALTY AREA UNTIL BALL
LEAVES THE AREA

REFEREE'S SIGNAL

DIRECT FREE KICK

POINT TO SPOT OF KICK

DIRECTION OF KICK

INDIRECT FREE KICK

POINT TO SPOT OF KICK

DIRECTION OF KICK

HAND STRAIGHT UP IN AIR



LAW 14: Penalty-Kick



AWARDED

IF A DEFENDER COMMITS A
MAJOR FOUL IN OWN PENALTY
AREA

KICKER

MUST BE IDENTIFIED TO THE REFEREE & GOALKEEPER

NOT ALLOWED TO FAKE THE KICK

CANNOT PLAY THE BALL A SECOND TIME IN SUCCESSION

GOALKEEPER

MUST BE BETWEEN THE GOAL-POSTS

MUST HAVE BOTH FEET ON THE GOAL-LINE

ALLOWED TO MOVE ALONG
THE GOAL-LINE PRIOR TO THE
KICK

CANNOT MOVE FEET FORWARD UNTIL BALL IS IN PLAY

ALL OTHER PLAYERS

MUST BE ON THE FIELD

MUST BE OUTSIDE THE PENALTY AREA

MUST BE OUTSIDE THE PENALTY ARC

MUST BE BEHIND THE PENALTY MARK

THE BALL

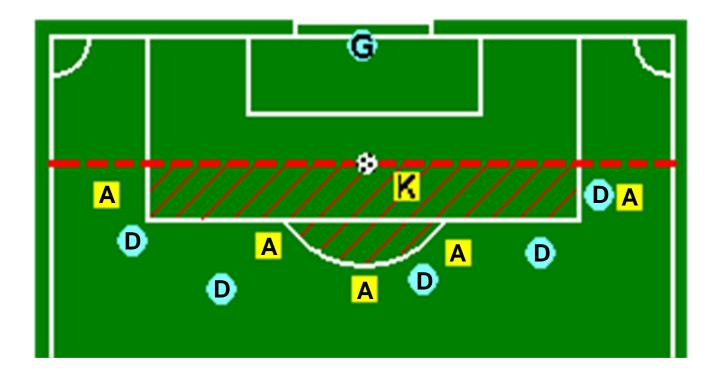
MUST BE PLACED ON THE PENALTY MARK

MUST BE STATIONARY

MAY NOT BE KICKED UNTIL THE REFEREE SIGNALS WITH WHISTLE

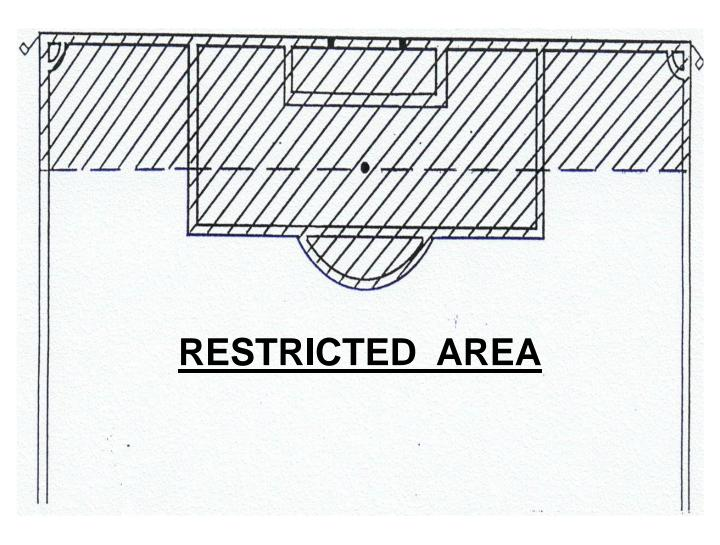
IS IN PLAY WHEN IT IS KICKED AND MOVES FORWARD

PENALTY KICK



LOCATION OF PLAYERS

PENALTY KICK



INFRINGEMENTS

BY BOTH TEAMS

RETAKE THE PENALTY-KICK

BY DEFENSE

IF GOAL IS SCORED,
LET IT STAND

IF GOAL IS NOT SCORED
RE-TAKE THE KICK

INFRINGEMENTS

BY OFFENSE

IF GOAL IS SCORED

DISALLOW

RE-TAKE THE KICK

IF GOAL IS NOT SCORED

STOP PLAY

RESTART WITH AN INDIRECT FREE KICK

AT SPOT OF INFRINGEMENT

Penalty Kick Chart

RESULT OF PENALTY-KICK	NO VIOLATION	VIOLATION BY OFFENSE ONLY	VIOLATION BY DEFENSE ONLY	VIOLATION BY BOTH TEAMS
ENTERS GOAL	GOAL	RE-KICK	GOAL	RE-KICK
GOES DIRECTLY OVER GOAL- LINE OUT-OF- BOUNDS	GOAL KICK	INDIRECT FREE KICK	RE-KICK	RE-KICK
REBOUNDS INTO PLAY FROM GOAL OR OFF GOALKEEPER	CONTINUE PLAY	INDIRECT FREE KICK	RE-KICK	RE-KICK
SAVED & HELD BY GOALKEEPER	CONTINUE PLAY	INDIRECT FREE KICK	RE-KICK	RE-KICK
DEFLECTED OUT-OF- BOUNDS BY GOALKEEPER	CORNER KICK	INDIRECT FREE KICK	RE-KICK	RE-KICK

IMPORTANT POINTS

SIGNAL NOT GIVEN UNTIL EVERYONE IS IN PLACE

IF INFRINGEMENT OCCURS
AFTER SIGNAL IS GIVEN:

ALLOW KICK TO PROCEED

THEN DECIDE HOW TO RESTART

QUARTER (HALF)

SHALL BE EXTENDED FOR A PENALTY-KICK

THE PLAY ENDS WHEN:

A GOAL IS SCORED (ONE TOUCH BY THE KICKER)

THE BALL LEAVES THE FIELD OF PLAY

THE BALL REBOUNDS INTO PLAY AND COMES TO REST

THE BALL IS TOUCHED BY ANY PLAYER OTHER THAN THE GOALKEEPER

Brain Teaser

Time has expired but you must extend time for a Penalty Kick.

After blowing your whistle, the kicker hits a very hard shot that rebounds off the goal post to a member of the kicker's team.

That player takes a shot and kicks the ball into the goal.

What do you do?



Soccer Association for Youth, USA

LAW 15: Throw-in



LAW 15: Throw-in

9 SLIDES

AWARDED

WHEN THE BALL GOES COMPLETELY OVER THE TOUCH-LINE

IN THE AIR OR ON THE GROUND

FROM POINT WHERE THE BALL CROSSED THE TOUCH-LINE

AGAINST

TEAM THAT LAST TOUCHED THE BALL

THROWER

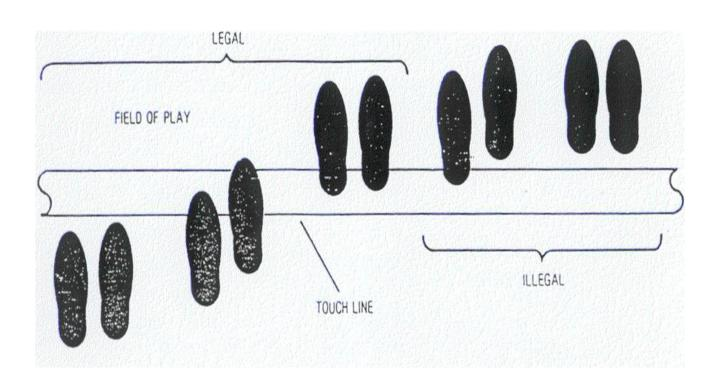
MUST FACE FIELD OF PLAY

MUST HAVE ALL OR PART OF BOTH FEET

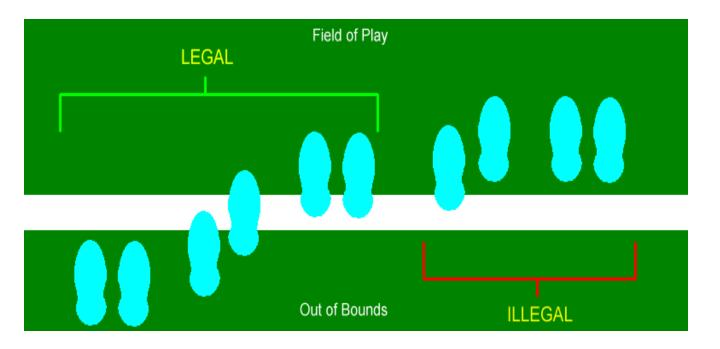
ON THE GROUND
ON OR OUTSIDE THE
TOUCH-LINE

MUST USE BOTH HANDS TO THROW THE BALL

IN A CONTINUOUS MOTION FROM BEHIND AND OVER THE HEAD



THROW - IN



LOCATION OF FEET

BALL IS IN PLAY

WHEN ANY PART OF BALL ENTERS THE FIELD IN THE AIR

(CUTS THE PLANE OF THE TOUCH-LINE)

AND

HAS BEEN RELEASED FROM THE THROWER'S HANDS

IF TAKEN IMPROPERLY

OTHER TEAM IS AWARDED THROW-IN

THROWER

MAY NOT TOUCH THE BALL TWICE IN SUCCESSION

A GOAL <u>MAY NOT</u> BE SCORED

DIRECT FROM A THROW-IN

THE OFFSIDE LAW

DOES NOT APPLY AT THE TAKING OF A THROW-IN

OPPONENT

MUST REMAIN AT LEAST 2-YARDS AWAY

CANNOT IMPEDE A THROW

CANNOT DISTRACT THE THROWER

BY JUMPING UP AND DOWN

OR

BY WAVING ARMS

IT IS A FOUL (STRIKING)

TO HIT AN OPPONENT WITH THE BALL VIOLENTLY

Brain Teaser

- You are one of the referees in a passer game.
- You see the ball go over the Touch-Line, but because the players were in a pack of 7 or 8 players you do not know which team kicked it last.
- You are the referee closest to the play so everyone is looking to you for the call.

What do you do?



Soccer Association for Youth, USA

LAW 16: Goal-Kick



LAW 16: Goal-Kick 7 SLIDES



AWARDED

TO THE DEFENDING TEAM

WHEN THE BALL

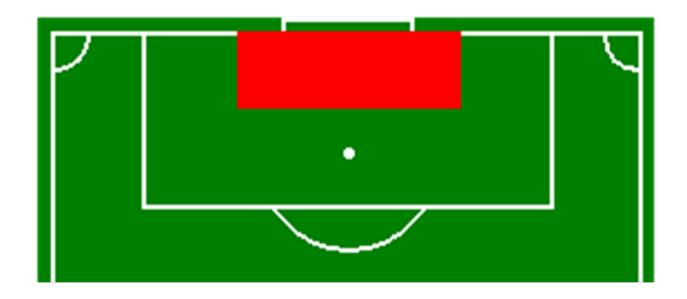
GOES COMPLETELY OVER THE GOAL LINE

IN THE AIR OR ON THE GROUND

AFTER LAST TOUCHING AN ATTACKING PLAYER

PLACE BALL

ANYWHERE IN GOAL AREA (EXCEPT PASSERS)

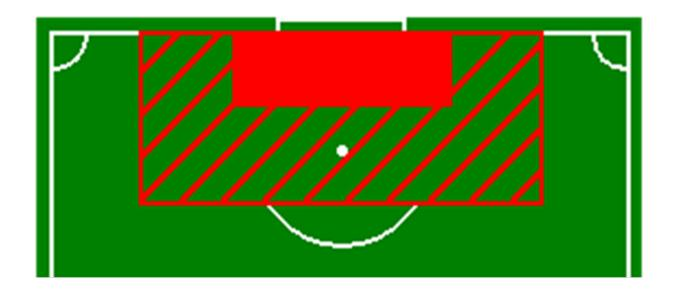


AVOID TIME WASTING

OPPONENTS

MUST REMAIN OUTSIDE THE PENALTY AREA

UNTIL THE BALL IS IN PLAY



BALL IN PLAY

WHEN IT COMPLETELY LEAVES
THE PENALTY AREA INTO THE
FIELD OF PLAY

RETAKE

IF BALL DOES NOT LEAVE PENALTY AREA ON ONE TOUCH

KICKER

MAY NOT TOUCH THE BALL TWICE IN SUCCESSION

GOAL

CAN BE SCORED DIRECTLY ONLY AGAINST THE OPPONENT

PLAYERS

CANNOT BE OFFSIDE

SIGNAL

DOES NOT HAVE TO BE A WHISTLE

Brain Teaser

- You are the lead referee when the ball is kicked out by the attacking team.
- The defending team very quickly gets the ball and places it properly in the Goal Area and takes the kick.
- One of the opponents is a little slow in clearing the Penalty Area and has his back to the kick.
- The ball hits the player and rebounds into the goal of the kicking team.
- Since you are now the trail referee, everyone is looking to you to make the call. What do you do?



Soccer Association for Youth, USA

LAW 17: Corner-Kick



LAW 17: Corner-Kick 7 SLIDES

AWARDED

TO THE ATTACKING TEAM

WHEN THE BALL

GOES COMPLETELY OVER THE GOAL-LINE

IN THE AIR OR ON THE GROUND

AFTER LAST TOUCHING A DEFENDING PLAYER

PLACE BALL

IN THE NEAREST CORNER ARC

OPPONENTS

MUST REMAIN AT LEAST 10 YDS. FROM BALL, EXCEPT:

WINGS - 8 YARDS

PASSERS - 6 YARDS

UNTIL THE BALL IS IN PLAY

BALL IN PLAY

WHEN IT HAS BEEN KICKED AND MOVES

KICKER

MAY NOT TOUCH THE BALL TWICE IN SUCCESSION

GOAL

MAY BE SCORED DIRECTLY


PLAYERS

CANNOT BE OFFSIDE

SIGNAL

DOES NOT HAVE TO BE A WHISTLE

CORNER KICK – BALL PLACEMENT





Brain Teaser

- You are the lead referee when the ball is kicked out by the defending team.
- The attacking team now very quickly gets the ball and places it properly in the corner arc and takes the kick.
- The ball hits the near goal post and rebounds to the kicker.
- The kicker makes a beautiful banana kick right into the goal.
- Your referee partner blows the whistle signaling a goal.
- What do you do?